SA36-11YWA

YELLOW

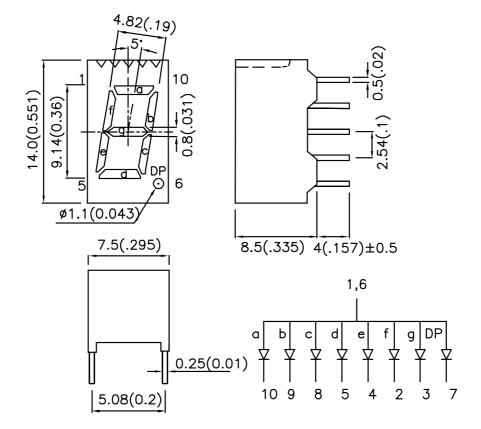
#### **Features**

- •0.36 INCH DIGIT HEIGHT.
- •LOW CURRENT OPERATION.
- •EXCELLENT CHARACTER APPEARANCE.
- •EASY MOUNTING ON P.C. BOARDS OR SOCKETS.
- ●I.C. COMPATIBLE.
- •CATEGORIZED FOR LUMINOUS INTENSITY.
- •MECHANICALLY RUGGED.
- •STANDARD: GRAY FACE, WHITE SEGMENT.
- •Rohs Compliant.

#### Description

The Yellow source color devices are made with Gallium Arsenide Phosphide on Gallium Phosphide Yellow Light Emitting Diode.

## Package Dimensions & Internal Circuit Diagram



#### Notes:

- 1. All dimensions are in millimeters (inches), Tolerance is ±0.25(0.01")unless otherwise noted.
- 2. Specifications are subject to change without notice.

SPEC NO: DSAD2247 REV NO: V.3 DATE: MAR/25/2005 PAGE: 1 OF 3
APPROVED: J. Lu CHECKED: Joe Lee DRAWN: S.H.CHEN

# **Kingbright**

## **Selection Guide**

Part No.	Dice	Lens Type	lv (u @ 1	•	Description	
			Min.	Тур.	•	
SA36-11YWA	YELLOW (GaAsP/GaP)	WHITE DIFFUSED	300	1200	Common Anode,Rt. Hand Decimal.	

# Electrical / Optical Characteristics at Ta=25°C

Symbol	Parameter	Device	Тур.	Max.	Units	Test Conditions
λpeak	Peak Wavelength	Yellow	590		nm	IF=20mA
λD	Dominant Wavelength	Yellow	588		nm	IF=20mA
Δλ1/2	Spectral Line Half-width	Yellow	35		nm	IF=20mA
С	Capacitance	Yellow	20		pF	VF=0V;f=1MHz
VF	Forward Voltage	Yellow	2.1	2.5	V	IF=20mA
lR	Reverse Current	Yellow		10	uA	VR = 5V

## Absolute Maximum Ratings at Ta=25°C

Parameter	Yellow	Units			
Power dissipation	105	mW			
DC Forward Current	30	mA			
Peak Forward Current [1]	140	mA			
Reverse Voltage	5	V			
Operating/Storage Temperature	-40°C To +85°C				
Lead Solder Temperature [2]	260°C For 5 Seconds				

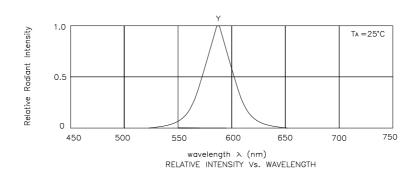
### Notes:

1. 1/10 Duty Cycle, 0.1ms Pulse Width.

2. 5mm below package base.

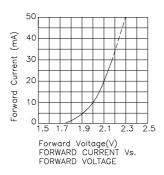
SPEC NO: DSAD2247 REV NO: V.3 DATE: MAR/25/2005 PAGE: 2 OF 3
APPROVED: J. Lu CHECKED: Joe Lee DRAWN: S.H.CHEN

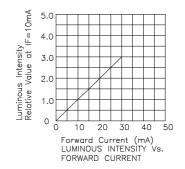
# **Kingbright**

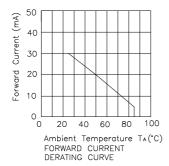


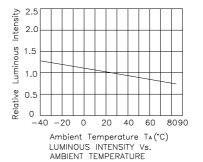
## Yellow

## **SA36-11YWA**









#### Remarks

If special sorting is required (e.g. binning based on forward voltage, luminous intensity, or wavelength), the typical accuracy of the sorting process is as follows:

1. Wavelength: +/-1nm

2. Luminous Intensity: +/-15%

3. Forward Voltage: +/-0.1V

Note: Accuracy may depend on the sorting parameters.

SPEC NO: DSAD2247 REV NO: V.3 DATE: MAR/25/2005 PAGE: 3 OF 3
APPROVED: J. Lu CHECKED: Joe Lee DRAWN: S.H.CHEN